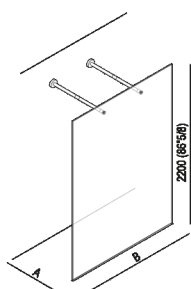








Shower for 3-sided solutions - A2
 DA20_

Benedini Associati, 2002


Fixed shower panel with two horizontal
 support elements.



Finiture

-  etched
-  Transparent
-  Fumè
-  Extraclear

Materiali

-  Crystal glass

Fixed shower panel with two horizontal support elements. Crystal glass wall, 10 mm (3/8) thick, 2200 mm (86" 5/8) high. Define in the order: dimensions A and B, where A is always the entrance and the glass variant and add the specific charge. Construction work is required to recess the floor profiles if desired. However, they can also be mounted with screws and anchors, if installed on a finished floor.

Altezza: 220 cm 86" 5/8 inches

Note: A cm 70 / 100 (27" 9/16 - 39" 3/8) B cm 140 / 161,8 (55" 1/8 - 63" 45/64)